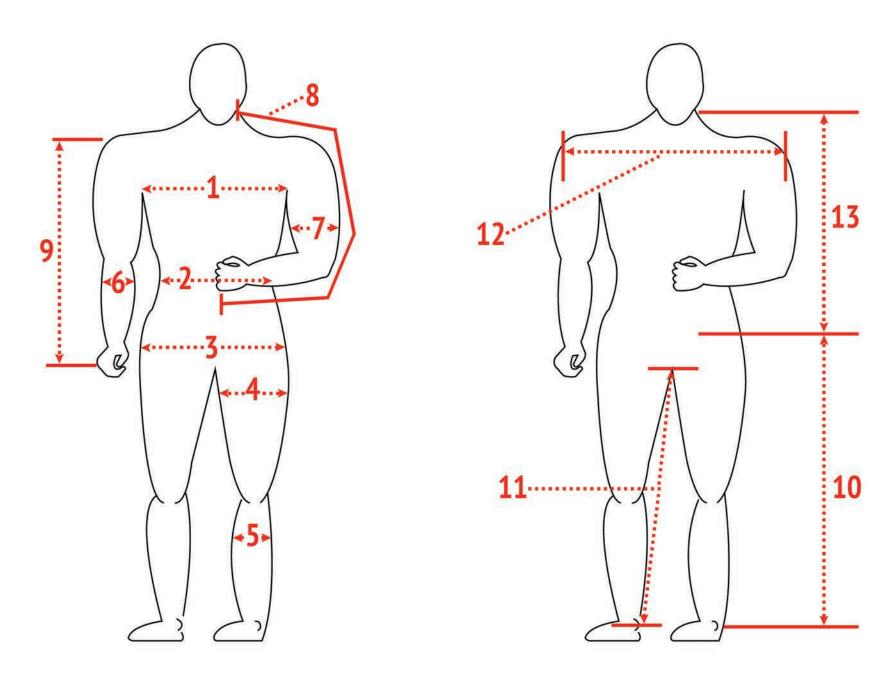
Seynaeve Bite Suit Self Measurement Form

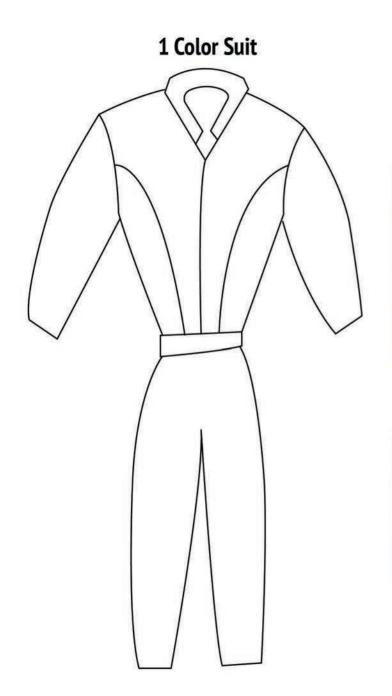
Name:					
Address:					
Country:	- 7/DO		G SPORT		
Telephone:	· p-				
Cell Phone:	Sex:		☐ Male		
Fax:			Female		
Email:	Weight:		KG		
Date:	Height:		CM		
Please Check the Item(s) Your a	•	Ordering:			
Belgian Ring Full Suit		Kimo	Kimono Training Full Suit		
Belgian Ring Jacket		Kimo	Kimono Training Jacket		
Belgian Ring Pants		Kimo	Kimono Semi Training Full Suit		
Mondio / Fench Ring Competition Full Suit		Kimo	Kimono Semi Training Jacket		
Mondio / Fench Ring Competition Jacket			*Kimono full suit comes with the Mondio / French Ring Semi Training or Training style pants, depending upon the option you choose. Color Selection: *Colors available on pages 4-5. White on the chart indicates color 1 and gray indicates color 2. Color 1: Color 2:		
Mondio / Fench Ring Competition Pants		50 ac.			
Mondio / Fench Ring Semi Training Full Suit		*ATTENTON			
Mondio / Fench Ring Semi Training Jacket					
Mondio / Fench Ring Semi Training Pants		Color			
Mondio / Fench Ring Training Full Suit			t will fit to the measurements that you have		
Mondio / Fench Ring Training Jacket		ments	supplied. Perfection is essential in quality bite suits, so please be sure that the measurements are accurate. Take all measurements wearing the clothes that you will use under the bite suit usually. Give exact measurements, we will make any allowances necessary. Stand up		
Mondio / Fench Ring Training Pants					

	Description		Measurement
1	Chest Circumference (Largest arm pit height)		СМ
2	Waist Circumference (A	At level of the navel)	CM
3	Hips Circumference (Largest across backside)		CM
4	Thigh Circumference (Largest)		CM
5	Calf Circumference (Largest)		СМ
6	Forearm Circumference	e (Largest)	СМ
7	Bicep Circumference (Largest)		СМ
8	Neck to End of Sleeve	 Look straight ahead and bend the arm at front of the body. Measure length from side of neck under the ear over the top of shoulder and over the outside of the elbow to the place where you want the sleeve to end. 	СМ
9	Sleeve -	Look straight ahead and measure at the side from top of shoulder to where you want the sleeves to end.	СМ
10	Outseam -	Measure from side of waist at level of navel to the ankle.	СМ
11	Inseam -	Measure from crotch to the ankle.	СМ
12	Shoulders -	Measure shoulders at the back of the body from one side to the other.	СМ
13	Jacket Length -	Measure from nape of neck to where you want the jacket to end.	СМ



	SPECIAL INSTRUCTIONS	
Weight:	KG Height:	СМ





Belgian Ring Suit & Mondio / French Ring Suit

Yellow

Deep Red

Royal Blue

Army Green

White

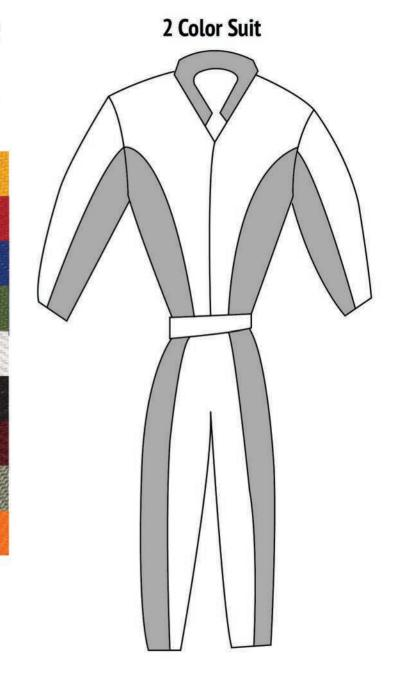
Black

Bordeaux

Almond Gray

Fluo Orange

White = Color 1 Gray = Color 2



1 Color Suit

Kimono Suit

Yellow

Deep Red

Royal Blue

Army Green

White

Black

Bordeaux

Almond Gray

Fluo Orange

White = Color 1 Gray = Color 2

2 Color Suit

